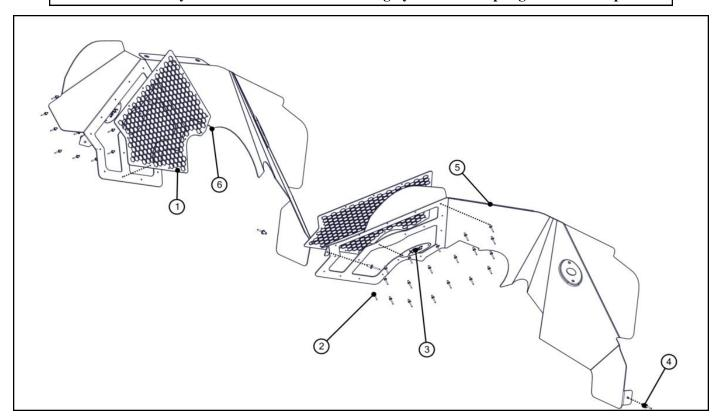


(Part # SB76984) 2007 & Up Jeep JK Front Fender Liner Kit

NOTE: Carefully read entire instructions thoroughly before attempting to install this part.



Parts Included	QTY	BOM I.D.
FRONT FENDER LINER MESH	2	1
BLIND RIVET: 1/8" Diameter	38	2
XRC BADGE	2	3
BLIND RIVET: 3/16" Diameter	4	4
FRONT INNER FENDER: Drvr	1	5
FRONT INNER FENDER: Pass	1	6

Tools Required:

Socket Set Drill Drill Bit (4.8mm or #12)

Rivet Gun

NOTE: Smittybilt is not responsible for any potential problems associated with installation of this kit in conjunction with other manufacturer's products.

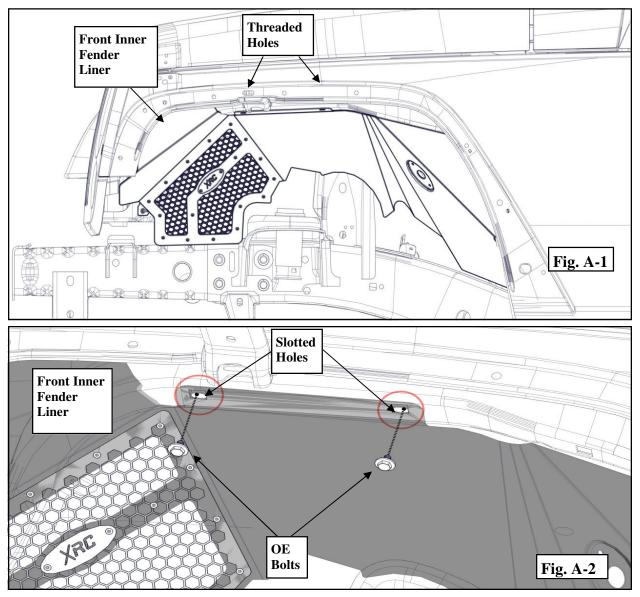


(Part # SB76984) 2007 & Up Jeep JK Front Fender Liner Kit

Step 1: Park the vehicle on a flat level surface. Apply the parking brake, block the front tires, and raise the front of the vehicle. Support the frame with jack stands forward of the front springs. Remove the front wheels

<u>Step 2:</u> Starting on the driver side of the vehicle, remove the **OE** front inner fender liner from the front wheel well. Save the (**2 per side**) upper **OE** bolts for reinstallation.

<u>Step 3:</u> Position the front inner fender liner in the front wheel well. Secure front inner fender liner to the (2) threaded upper mounting holes using previously removed **OE** bolts (**Fig. A-1** and **A-2**)

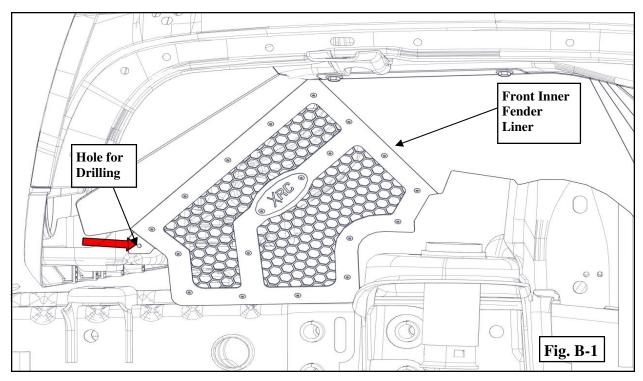


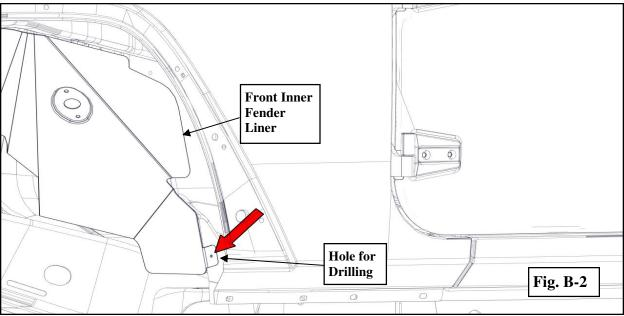
For Technical Support/Warranty Information please call 310-762-9944



(Part # SB76984) 2007 & Up Jeep JK Front Fender Liner Kit

<u>Step 4:</u> Using the front inner fender liner as a guide, mark the locations of the mounting holes for drilling. (Fig. B-1 and B-2)





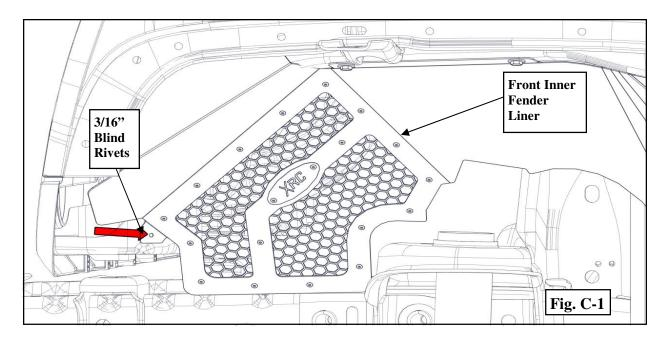


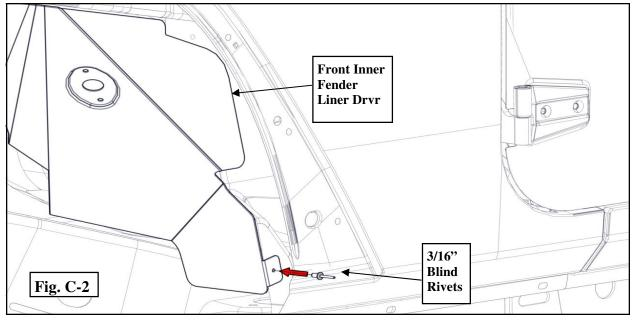
(Part # SB76984) 2007 & Up Jeep JK Front Fender Liner Kit

<u>Step 5:</u> Remove the front inner fender liner from the wheel well. Center punch and drill out the previously applied marks using a **4.8mm** or **#12** drill bit.

NOTE: Check the surrounding area before drilling to avoid accidental damage to existing components or wiring.

Step 6: Install the front inner fender liner into the front wheel well and secure using the supplied (2 per side) 3/16" blind rivets. (Fig. C-1 and C-2 Drvr & Fig. D-1 and D-2 Pass)

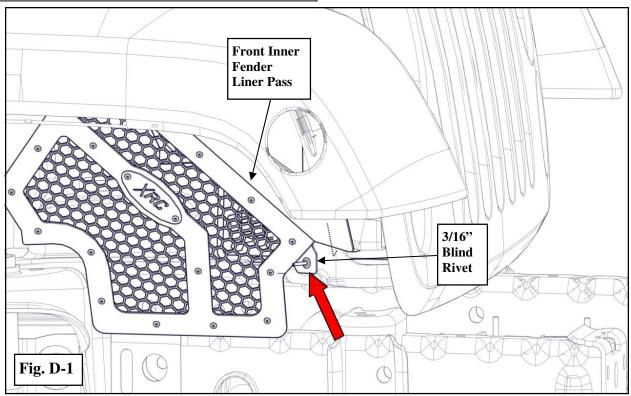


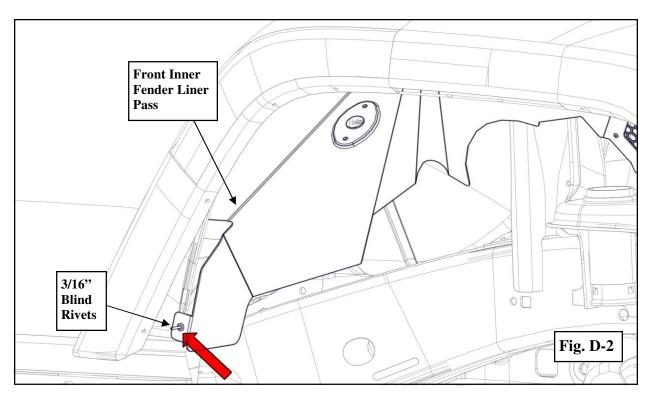


For Technical Support/Warranty Information please call 310-762-9944



(Part # SB76984) 2007 & Up Jeep JK Front Fender Liner Kit





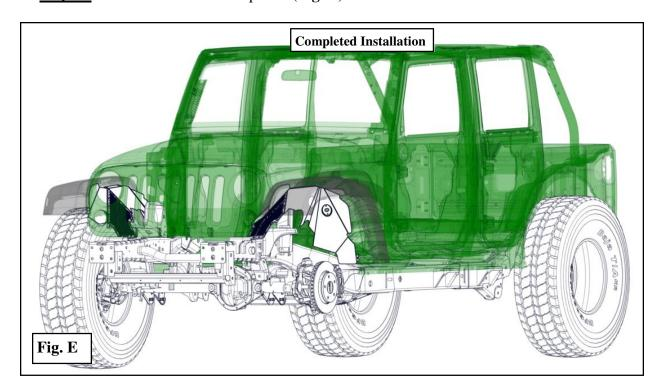
For Technical Support/Warranty Information please call 310-762-9944



(Part # SB76984) 2007 & Up Jeep JK Front Fender Liner Kit

Step 7: Repeat steps 3 through 6 on the passenger side of vehicle.

Step 8: Installation is now complete. (Fig. E)



Product cleaning and maintenance instructions

Stainless Steel Finish – Aluminum polish may be used to polish small scratches and scuffs on the finish. Mild soap, window or glass cleaner may be used to clean the finish. Dual state powder coat finish – Mild soap, window or glass cleaner may be used to clean the finish. In order to protect the finish, you may wax your product on a regular basis with pure carnauba automotive wax. Do not use any types of soap, polish or was that contains abrasive that could damage the finish. Textured coated finishes should be cleaned with a mild soap on a damp sponge. Do not apply polish or was that requires to be removed by means of buffing. This type of wax is commonly used at car wash facilities. Chrome Finish – Mild soap, window or glass cleaner may be used to clean the finish. In order to protect the finish you should wax your product on a regular basis with pure carnauba automotive wax. Do not use any types of soap, polish or was that contains abrasive that could damage the finish.



(Part # SB76984) 2007 & Up Jeep JK Front Fender Liner Kit



(Part # SB76984) 2007 & Up Jeep JK Front Fender Liner Kit

Limited Warranties

Smittybilt's products are covered under the following limited warranties only. Note that the duration of the limited warranty differs according to the material and finish of the product purchased. Subject to the duration and conditions of the limited warranty stated below, Smittybilt warrants to the original retail purchaser that its products are free from defects in material and workmanship. All other warranties and representations express or implied, are hereby disclaimed, including fitness for merchantability and buyer's intended use or purpose. All parts are sold "AS IS" except for the limited warranties granted herein. Buyer assumes all risks as to the selection, suitability and performance of all goods and products selected. This limited warranty does not cover damage or impairment in any part due to misuse, improper installation, accident or contact with on-road or off-road hazards, product modification, improper or inadequate cleaning and/or maintenance. Smittybilt is not responsible for items damaged during shipping. This warranty is not transferable from the original buyer. For the original Buyer to be eligible for the limited warranty coverage, the Buyer must provide proof of purchase. Smittybilt strongly recommends returning the warranty registration card.

Customer's remedy hereunder shall be limited only to repair or replacement (at Smittybilt's option) of any defective part(s) returned to Smittybilt at customer's expense. The determination of whether or not a returned part is defective or subject to coverage under the limited warranties stated herein shall be made at Smittybilt's sole discretion.

To assure product quality, Smittybilt reserves the right to change product design, material, specification and finishes without prior notice to customers. This limited warranty gives you specific legal rights and you may also have other rights, which may vary from state to state. Some states do not allow limitations on how long an implied warranty lasts, so the above limitations may not apply as to you. Also, some states do not allow the exclusion or limitation of incidental or consequential damages, so the above limitations or exclusions may not apply to you. Smittybilt reserves the right to discontinue product lines and substitute products, or provide other remedies than those listed in this limited warranty for those discontinued products.

Warning

Rollover and other types of vehicle accidents may result in serious injury or death to you, your passengers and others sharing the road. Smittybilt accessories are decorative and are not intended to reduce or avoid injury or damage in the event of an accident. The weight and location of Smittybilt accessories may affect your vehicles' handling, stability and performance, creating an increased risk of accident or rollover. Before installing any accessory, check state laws and assure that the accessory will not obscure any lights or interfere with proper operation on your vehicle's safety equipment. Consult your owner's manual and the Smittybilt instructions, or additional safety information. Smittybilt products, nor the warnings contained herein, are not a substitute for your safe driving. Don't drink and drive, always use seat belts and don't drive faster than conditions permit.